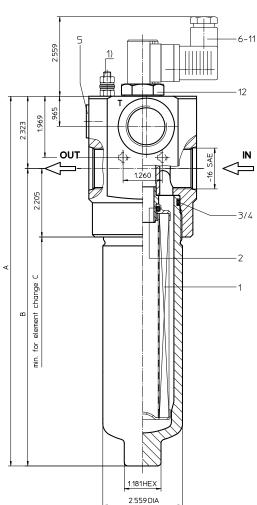
Series HPV 60-150 6000 PSI

M8, 472 deep 2,401



Dimensions:

type	HPV 60	HPV 90	HPV 150	
connection	-16 SAE			
Α	9.33	11.88	16.18	
В	7.00	9.56	13.85	
С	10.63	13.19	17.52	
weight	14.30 lbs.	15.40 lbs.	17.60 lbs.	
volume tank	.08 Gal.	.10 Gal.	.16 Gal.	

1) Connect the stand grounding tab to a suitable earth ground point.

Dimensions: inches

Designs and performance values are subject to change.



Pressure Filter Series HPV 60-150 6000 PSI

Description:

Pressure filter series HPV 60-150 have a working pressure up to 6000 PSI. Pressure peaks can be absorbed with a sufficient safety margin. The HPV filter is in-line mounted.

The filter element consists of star-shaped, pleated filter material, which is supported on the inside by a perforated core tube and is bonded to the end caps with a high-quality adhesive. The flow direction is from outside to inside. Filter elements are available down to 5 $\mu m_{(c)}$. Finer filtration is available upon request.

Eaton filter elements are known for high intrinsic stability and an excellent filtration capability, a high dirt-retaining capacity and a long service life.

Eaton filter elements are suitable for all petroleum based fluids, HW-emulsions, most synthetic hydraulic fluids and lubrication oils.

Eaton filter elements are available up to a pressure resistance of Δp 2320 PSI and a rupture strength of Δp 3625 PSI.

The internal valve is integrated into the filter head. The differential pressure valve diverts the contaminated fluid to the tank when the element is clogged. During cold start, the differential pressure valve will divert the fluid to the tank until the system warms up.

1. Type index:

1.1. Complete filter: (ordering example)

HPV. 90. 10VG. HR. E. P. -. UG. 5. -. D2. AE

1 | 2 | 3 | 4 | 5 | 6 | 7 | 8 | 9 | 10 | 11 | 12

1 series:

HPV = pressure filter with differential pressure-valve

2 | nominal size: 60, 90, 150

3 | filter-material and filter-fineness:

80G, 40G, 25G stainless steel wire mesh 25VG, 16VG, 10VG, 6VG, 3VG microglass

4 | filter element collapse rating:

 $30 = \Lambda p 435 PSI$

HR = Δp 2320 PSI (rupture strength Δp 3625 PSI)

5 | filter element design:

E = single-end open

6 sealing material:

P = Nitrile (NBR) V = Viton (FPM)

V = Viton (FPM)

7 filter element specification:
- = standard

VA = stainless steel

8 process connection:

9 process connection size:

UG = thread connection

5 = -16 SAE

10 | filter housing specification:

= standard

11 internal valve:

D1 = differential pressure-valve Δp 51 PSI

D2 = differential pressure-valve Δp 102 PSI

12 clogging indicator or clogging sensor:

- = without

AOR = visual, see sheet-no. 1606

AOC = visual, see sheet-no. 1606

AE = visual-electric, see sheet-no. 1615

VS5 = electronic, see sheet-no. 1619

To add an indicator to your filter, use the corresponding indicator data sheet to find the indicator details and add them to the filter assembly model code.

1.2. Filter element: (ordering example)

01E. 90. 10VG. HR. E. P. - 1 2 3 4 5 6 7

1 series:

01E. = filter element according to company standard

2 | nominal size: 60, 90, 150

3 | - 7 | see type index-complete filter

.

Technical data:

design temperature: 14 °F to +212 °F operating temperature: 14 °F to +176 °F

operating medium mineral oil, other media on request

max. operating pressure: 6000 PSI test pressure: 8580 PSI process connection: thread connection

housing material: C-steel

sealing material: Nitrile (NBR) or Viton (FPM), other materials on request

installation position: vertical

Classified under the Pressure Equipment Directive 2014/68/EC for mineral oil (fluid group 2), Article 4, Para. 3. Classified under ATEX Directive 2014/34/EC according to specific application (see questionnaire sheet-no. 34279-4).

Pressure drop flow curves:

Filter calculation/sizing

The pressure drop of the assembly at a given flow rate Q is the sum of the housing Δp and the element Δp and is calculated as follows:

 $\Delta p_{assembly} = \Delta p_{housing} + \Delta p_{element}$ $\Delta p_{housing} = (see \Delta p = f(Q) - characteristics)$

$$\Delta p_{\, element \, (PSI)} = \ Q \, \left(GPM \right) \, x \, \, \frac{MSK}{1000} \left(\frac{PSI}{GPM} \right) x \, \, \nu \left(SUS \right) \, x \, \, \frac{\rho}{0.876} \, \left(\frac{kg}{dm^3} \right)$$

For ease of calculation our Filter Selection tool is available online at www.eatonpowersource.com/calculators/filtration/

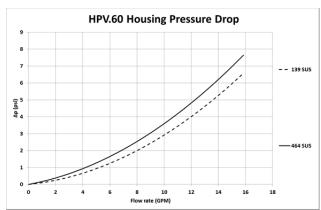
Material gradient coefficients (MSK) for filter elements

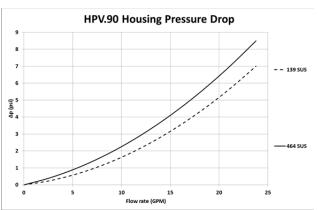
The material gradient coefficients in PSI/GPM apply to mineral oil (HLP) with a density of 0.876 kg/dm³ and a kinematic viscosity of 139 SUS (30 mm²/s). The pressure drop changes proportionally to the change in kinematic viscosity and density.

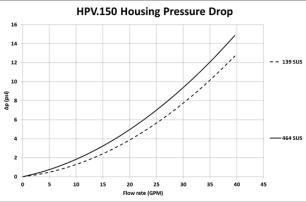
HPV	VG				G			
	3VG	6VG	10VG	16VG	25VG	25G	40G	80G
60	6.748	4.685	2.999	2.577	1.760	0.2002	0.1868	0.1280
90	4.059	2.818	1.804	1.550	1.059	0.1210	0.1130	0.0774
150	2.422	1.681	1.076	0.925	0.632	0.0723	0.0675	0.0462

$\Delta p = f(Q)$ – characteristics according to ISO 3968

The pressure drop characteristics apply to mineral oil (HLP) with a density of 0.876 kg/dm³. The pressure drop changes proportionally to the density.







Symbols:

without indicator







with visual-electric indicator AE 50 and AE 62



with visual-electric indicator AE 70 and AE 80



with visual indicator AOR/AOC

℄





with electronic

Spare parts:

item	qty.	designation		dimension			article-no.		
	.,	ŭ	HPV 60	HPV 90	HPV 150				
1	1	filter element	01E.60	01E.90	01E.150		_		
2	1	O-ring		22 x 3,5			304392 (FPM)		
3	1	O-ring		54 x 3			304720 (FPM)		
4	1	support ring		61 x 2,6 x 1			304660		
5	1	screw plug		½ BSPP			304678		
6	1	clogging indicator visual		AOR or AOC			see sheet-no. 1606		
7	1	clogging indicator visual-electric		AE		see sheet-no. 1615			
8	1	clogging sensor electronic		VS5		see sheet-no. 1619			
9	1	O-ring		15 x 1,5			315427 (FPM)		
10	1	O-ring		22 x 2			304721 (FPM)		
11	1	O-ring		14 x 2			304722 (FPM)		
12	1	screw plug		20913-4			309817		

item 12 execution only without clogging indicator or clogging sensor

Test methods: Filter elements are tested according to the following ISO standards:

ISO 2941 Verification of collapse/burst resistance ISO 2942 Verification of fabrication integrity ISO 2943 Verification of material compatibility with fluids ISO 3723 Method for end load test ISO 3724 Verification of flow fatigue characteristics Evaluation of pressure drop versus flow characteristics ISO 3968

ISO 16889 Multi-pass method for evaluating filtration performance

North America

44 Apple Street Tinton Falls, NJ 07724 Toll Free: 800 656-3344 (North America only) Tel: +1 732 212-4700

Europe/Africa/Middle East

Auf der Heide 2 53947 Nettersheim, Germany Tel: +49 2486 809-0

Friedensstraße 41 68804 Altlußheim, Germany Tel: +49 6205 2094-0

An den Nahewiesen 24 55450 Langenlonsheim, Germany Tel: +49 6704 204-0

China

No. 3, Lane 280, Linhong Road Changning District, 200335 Shanghai, P.R. China Tel: +86 21 5200-0099

Singapore

4 Loyang Lane #04-01/02 Singapore 508914 Tel: +65 6825-1668

Av. Julia Gaioli, 474 - Bonsucesso 07251-500 - Guarulhos, Brazil

Tel: +55 11 2465-8822

For more information, please email us at filtration@eaton.com or visit www.eaton.com/filtration

© 2015 Eaton. All rights reserved. All trademarks and registered trademarks are the property of their respective owners. All information and recommendations appearing in this brochure concerning the use of products described herein are based on tests believed to be reliable. However, it is the user's responsibility to determine the suitability for his own use of such products. Since the actual use by others is beyond our control, no guarantee, expressed or implied, is made by Eaton as to the effects of such use or the results to be obtained. Eaton assumes no liability arising out of the use by others of such products. Nor is the information herein to be construed as absolutely complete, since additional information may be necessary or desirable when particular or exceptional conditions or circumstances exist or because of applicable laws or government regulations.

